

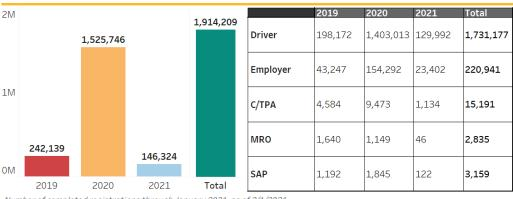
CLEARINGHOUSE

January 2021 Monthly Summary Report

REGISTRATIONS

Registration for the FMCSA Drug and Alcohol Clearinghouse (Clearinghouse) began for all user roles on September 28, 2019. User roles include: drivers, employers, consortia/third-party administrators (C/TPAs), medical review officers (MROs), and substance abuse professionals (SAPs). The graph below illustrates the number of registrations for each type of user, by month, as well as the total number of unique registrations.

User Registrations



This chart reflects the number of Clearinghouse users who have registered as each role (users may register with multiple roles).

Number of completed registrations through January 2021, as of 2/1/2021.

In many cases, more than one user account is associated with a single organization. For a summary of the number of organizations that registered in the Clearinghouse, see the table below.

Total Organizations Registered in the Clearinghouse as of 2/1/2021

204,948 EMPLOYERS

79,917
AS OWNER-OPERATORS

114,008
LINKED TO FMCSA
PORTAL ACCOUNT

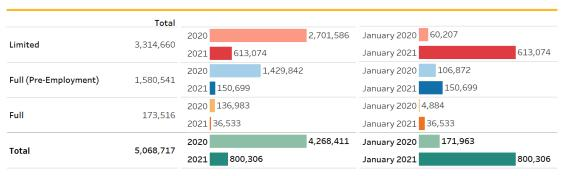
10,636 C/TPAs 2,991

1,665

QUERIES

Employers are required to conduct queries in the Clearinghouse when hiring a new commercial driver's license (CDL) holder and annually for all CDL drivers they currently employ.

Queries Conducted

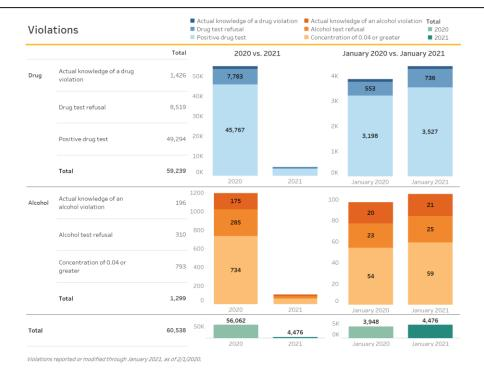


The graph illustrates the number of each type of query conducted by employers, or their designated service agents. The full query total includes limited queries that have been elevated to full.

Queries conducted through January 2021, as of 2/1/2021.

VIOLATIONS REPORTED TO CLEARINGHOUSE

Employers or their designated consortia/third-party administrators (C/TPA), and medical review officers (MROs) are required to report violations of the drug and alcohol program.



The graph to the left illustrates the number of violations that have been reported to the Clearinghouse.



VIOLATIONS REPORTED TO CLEARINGHOUSE CONTINUED

Drug and Alcohol Test Results By Test Type as of 2/1/2021

TESTTYPE	DRUG	ALCOHOL	TOTAL

Total Violations	59,233	1,297	60,530
None (Actual Knowledge)	1,426	196	1,622
Follow Up	1,285	42	1,327
Refusal	169	6	
Positive	1,116	36	
Post-Accident	2,356	113	2,469
Refusal	288	44	
Positive	2,068	69	
Pre-Employment	30,828	47	30,875
Refusal	3,924	8	
Positive	26,904	39	
Random	21,644	595	22,239
Refusal	3,681	177	
Positive	17,963	418	
Reasonable Suspicion	922	294	1,216
Refusal	371	73	
Positive	551	221	
Return to Duty	772	10	782
Refusal	83	2	
Positive	689	8	
		<u>.</u>	

The table to the left notes the number of test results reported to the Clearinghouse, by type of test, for controlled substance (drug) tests, alcohol tests, and a combined total.

Note: This table does not include 8 violations (6 drug and 2 alcohol) for which a "reason for test" was not indicated during entry.

VIOLATIONS REPORTED TO CLEARINGHOUSE CONTINUED

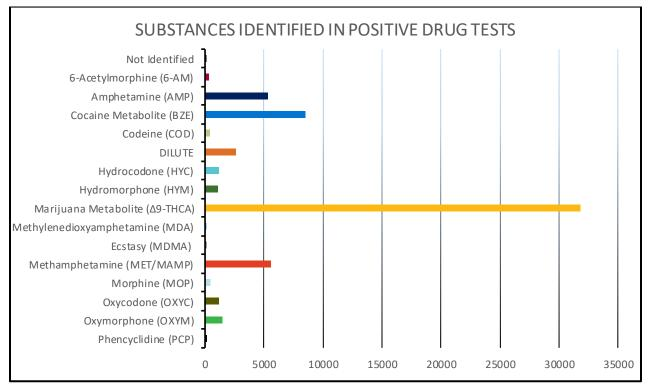
Positive drug tests account for 81% of the total violations reported.

See chart to the right and the graph below for a breakdown of the number of times a driver tested positive for each substance.

SUBSTANCES IDENTIFIED IN POSITIVE DRUG TESTS as of 2/1/2021

Substance	# Tests Identified		
Not Identified	43		
6-Acetylmorphine (6-AM)	316		
Amphetamine (AMP)	5,336		
Cocaine Metabolite (BZE)	8,501		
Codeine (COD)	407		
DILUTE	2,610		
Hydrocodone (HYC)	1,160		
Hydromorphone (HYM)	1,073		
Marijuana Metabolite (Δ9-THCA)	31,823		
Methylenedioxyamphetamine (MDA)	32		
Ecstasy (MDMA)	68		
Methamphetamine (MET/MAMP)	5,579		
Morphine (MOP)	461		
Oxycodone (OXYC)	1,183		
Oxymorphone (OXYM)	1,478		
Phencyclidine (PCP)	148		
All substances	60,218		
Note: More than one substance can appear in a positive drug test			

Note: More than one sub stance can appear in a positive drug test



Positive drug tests reported as of 2/1/2021

RETURN-TO-DUTY PROCESSES

If a driver has a drug and alcohol program violation recorded in the Clearinghouse, the driver must be removed from safety-sensitive functions, including operating a commercial motor vehicle, until the return-to-duty (RTD) process is completed. Select milestones of a driver's RTD process are recorded in the Clearinghouse. The table below provides a snapshot of the number of drivers with an open or resolved RTD process in the Clearinghouse as of February 1, 2021.

Drivers in the Return-to-Duty (RTD) Process as of 2/1/2021

RTD STATUS # DRIVERS

All Drivers (with at least 1 violation)	55,901
Drivers in Prohibited Status	47,995
RTD Process Not Started	36,369
Substance Abuse Professional (SAP) Request Sent	440
SAP Designation Confirmed	1,065
SAP Request Declined	153
Initial SAP Assessment Complete	2,394
Determined Eligible for RTD Testing	7,574
Drivers in Not-Prohibited Status	7,906
RTD Test with Negative Results	7,906
Follow-Up Testing Plan Complete	0